





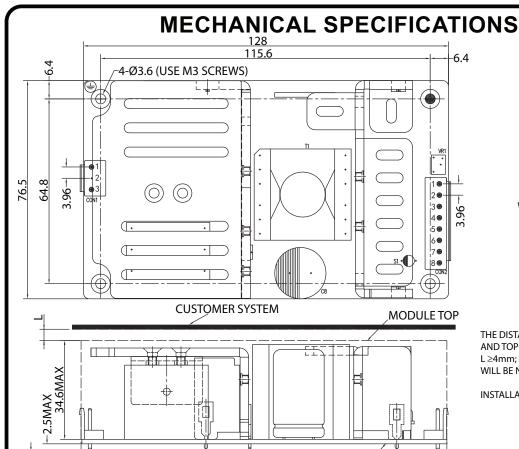
Features:

- Universal AC input/ Full range
 Built-in active PFC function, PF>0.95
 Withstand 300VAC Surge Input for 5 Sec
 High Efficiency, up to 90%
 Output Protections: OLP/OVP/OTP/SCP
 Wide operating ambient temperature (-20°C~70°C)
 Free air convection (150W), 20.5CFM forced air (200W)
 All using 105°C long life electrolytic capacitors.
 100% full load burn-in test

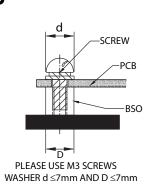




Model		QPSF-200-12	QPSF-200-24	QPSF-200-27	QPSF-200-48	
Output Char	acteristic	s		•	·	
DC Output		12V	24V	27V	48V	
Rated Current		16.7A	8.4A	7.4A	4.2A	
Current Range(conv	vection) (Note 1)	0~12.5A	0~6.25A	0~5.5A	0~3.2A	
Current Range(20.5	cfm fan) (Note 1)	0~16.7A	0~8.4A	0~7.4A	0~4.2A	
Ripple and	0~70°C	≤120mVp-p	≤200mVp-p	≤100mVp-p	≤120mVp-p	
Noise (Note 2)	-20~0°C	≤200mVp-p	≤200mVp-p	≤150mVp-p	≤240mVp-p	
Voltage ADJ. Rang	e	10V~14V	21V~27V	24.3V~29.7V	42V~52.8V	
Voltage Accuracy		±2.0%	±1.0%	±1.0%	±1.0%	
Line Regulation		±0.5%	±0.5%	±0.5%	±0.5%	
Load Regulation		±2.0%	±1.0%	±1.0%	±1.0%	
Set-up Time		≤4s (115VAC input, full load) ≤2s (230VAC input, full load)				
Hold-up Time		≥16ms/150W ≥10ms/200W (115/230VAC input, full load)				
Temperature Coefficient		±0.03%/°C				
Overshoot and Unc	dershoot	<5.0%				
Input Charac	teristics					
Voltage Range		90VAC~264VAC, 120VDC~370VDC				
Frequency Range		47Hz-63Hz				
Power Factor (Typi	ical)	PF>0.98/115VAC PF>0.95/230VAC				
Efficiency (Typical)	230VAC Input	88.5%	89%	89%	89%	
AC Current (max)		<3.0A				
Inrush Current (Typical)		<30A@115VAC Cold start <50A@230VAC Cold start				
Leakage Current		Input-Output: <0.25m/	A Input-PG: <3.5n	nA		
Protection						
Over Load (OLP)		18A~30A	9A~12A	7.77A~11.1A	4.5A~6.3A	
` ,		Protection Type: Hiccu	up mode, auto recov	rery		
Over Voltage (OVF	P)	15V~20V	30V~36V	31V~40.5V	55V~70V	
		Protection Type: Hiccu	up mode, auto recov	ery		
Short Circuit (SCP)	Long-term mode, auto recovery				
Environment	tal Chara	cteristics				
Operating Amb. Te	mp. & Hum	-20°C~70°C: 20%~90	% RH Non-Conden	sina		
Storage Temp. & H	•	-20°C~70°C; 20%~90% RH Non-Condensing -40°C~85°C: 10%-95% RH Non-Condensing				
Safety Standards		GB4943; EN60950-1: 2006				
Withstand Voltage		Primary-Secondary: 3.0KVAC;≤10mA. Primary-PG: 1.5KVAC;≤10mA. Secondary-PG: 0.5KVDC;≤10mA				
Isolation Resistance	e e	≥100M ohms				
EMI Conduction &		Compliance to EN55022, EN55024(CISPR22) Class B				
Harmonic Current		Compliance to EN63022, EN33024(CISPR22) Class B Compliance to EN61000-3-2, Class D				
EMS Immunity		Compliance to EN61000-4-2, 3, 4, 5, 6, 8, 11; ENV55024, light industry level, criteria A				
General Cha	racteristi	-		7 0	•	
MTBF (MIL-HDBK-						
Dimension (LxWxH	· ·	128x76.5x34.6mm				
Packing	•	21PCS/CTN. G.W: 9.4kgs				
Cooling Method		Cooling by free air convection (150W Output) / Cooling by forced air (Output 200W)				
Note		1. All parameters NOT specially mentioned are measured at rated input, rated load, and 25°C of ambient temperature 2. Measured at 20MHz of bandwith by using a 12' Twisted pair wire terminated with a 0.1uF & 47uF parallel capacitor				



/ MODULE BOTTÓM



THE DISTANCE BETWEEN CUSTOMER PLATE AND TOP OF THE POWER SUPPLY L \geq 4mm; IF L \leq 4mm, ISOLATION FILM OR MYLAR WILL BE NEEDED

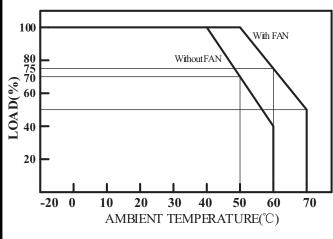
INSTALLATION SCREW TORQUE: \leq 6.0Kg.cm

ITEM	CONNECTOR	MATING HOUSING	TERMINAL
AC IN (CON1)	LANDWIN 3961P0300T (CENTER PIN REMOVED)	LANDWIN 3960S OR JST VHR	LANDWIN 3963T011R OR JST SVH-21T-P1.1
DC OUT (CON2)	LANDWIN 3961P0800T	OR MOLEX 51144	OR MOLEX 50539

PCB t=1.6~

DERATING CURVE

CUSTOMER SYSTEM -



AC CONNECTION

	Pin No.	Assignment	Specs
CON1	1	AC-L	PITCH 3.96/3 TERMINALS PIN.
CONT	2		FLAT BASE, REMOVED MIDDLE
	3	AC-N	

DC CONNECTION

	Pin No.	Assignment	Specs
CON2	1,2,3,4	DC output -V	PITCH 3.96/8 TERMINALS PIN, FLAT BASE
	5,6,7,8	DC output +V	

UNIT: mm

ISO-9001 Company www.qualtekusa.com Page 2 of 2